

CONTENTS

Executive summary for candidates & MPs	517
Voting and winning trend	519
Analysis based on pending criminal cases	521
Pending criminal cases- analysis for candidates	521
Party wise break up for candidates with pending criminal cases	521
Serious crimes distribution for candidates – Party wise	522
Party wise comparison of pending criminal cases on candidates LS 2004 vs. LS 2009	525
Details for candidates based on pending criminal cases	526
Pending criminal cases- analysis for MPs	528
Party wise break up for MPs with pending criminal cases	529
Party wise comparision of pending criminal cases on MPs LS 2004 vs. LS 2009	530
Analysis based on assets	531
Analysis based on assets – for candidates	532
Average assets for Candidates	532
Analysis based on assets- for MPs	533
Chances of winning based on assets	536
Crorepati MPs- Party wise break up	536
Average assets per MPs for major parties	537
Asset comparison for candidates and MPs	537
Asset position in constituency among candidates and chances of winning	538
Crorepati MPs – PAN not given	539
Details of top 20 MPs based on maximum assets	540
Female representation in lok sabha 2009 elections	542
Full Asset and pending criminal cases details	543
Assets for all MPs from Karnataka in Lok Sabha 2009	543
Full details of pending criminal cases on MPs from Karnataka	546

Karnataka Election Watch* Lok Sabha elections 2009

Lok Sabha 2009 elections were held in two phases in Karnataka on April 23rd, 2009 and April 30th, 2009. This chapter includes the analysis of voting trend, criminalization, money power, gender etc in these elections. Information provided by ECI and details from the affidavits filed by contesting candidates have been used for above analysis.

Growth of political parties

In Lok Sabha 2004, 15 parties contested which rose to 31 in Lok Sabha 2009 elections. This reflects a rise of 107 % in the number of parties from Lok Sabha 2004 Elections to Lok Sabha 2009 Elections.

Growth in number of candidates

427 candidates contested Lok Sabha 2009 elections from Karnataka as compared to 172 candidates in Lok Sabha 2004. There was a jump of 148% in number of candidates contesting in 2009.

Executive summary for candidates and MPs

Summary for candidates

- Affidavits of 421 candidates out of 427 contesting Lok Sabha 2009 elections were analyzed by KARNATAKA ELECTION WATCH (KEW).*
- Out of these 421 candidates, 47 candidates or 11% declared pending criminal cases against them. BJP had 10 out of 28 (36%) candidates with pending criminal cases, INC had 9 out of 28 (32%) candidates with pending criminal cases and JD(S) had 7 out of 21 (33%) candidates with pending criminal cases.
- Out of these 47 candidates with pending criminal cases, 19 had pending serious criminal cases like murder, attempt to murder, kidnapping, robbery, extortion etc. BJP and JD(S) had 4 each and INC had 3 such candidates.
- There were 105 candidates of four main parties (BJP, INC, JD(S) and BSP) and out of these 105 candidates 32 (30%) had pending criminal cases against them. Comparing this to Lok Sabha 2004 elections, there were 87 candidates of four major parties- BJP, INC, JD(S) and BSP. Out of these 87 candidates 9(10%) had pending criminal cases against them.

This volume is dedicated to all who were part of the Election Watch.

Karnataka - Lok Sabha 2009 — 517

^{*} This chapter would not have been possible without the efforts of several volunteers, groups and organizations from the state. ADR and NEW especially acknowledge with gratitude the efforts of Mr. Sridhar Pabbisetty (Coordinator, Karnataka Election Watch); Ms. Sindhu Naik & Dr. H. Sudarshan from Rejuvenate India Movement; Mr. Prithvi Reddy, Mr. Amar Murthy, Ms. Sunitha Kondur & Mr. Sumir Hinduja from Smart Vote; Mr. Vasudeva Sharma from CRT; Mr. Harish Narsappa & Mr. Kishore Mandyam from Daksh; Dr. R. Balasubramaniam & Mr. Narasimha Raichur from SVYM; Mr. Reni D'Souza from Valored; Mr. Ramanjaneya from SNEHA.

- There were 34 IPC charges of heinous nature on the candidates which included murder, attempt to murder, kidnapping, extortion, etc.
- There were total 8 Red Alert constituencies where 3 or more contesting candidates had pending criminal cases. Bangalore rural had 5 candidates with pending criminal cases.
- A total of 94 candidates out of 421 i.e. 22% were crorepatis.
- A total of 26 candidates declared zero assets.
- A total of 106 candidates declared liabilities above 5 lakhs.
- Among major parties, the average approximate asset per candidate for JD(S) was Rs. 17 crores, for BJP was Rs 8 crores and for INC was 5 crores.
- 62% of candidates (260 of 421) had not furnished PAN card details.
- Number of women candidates was just 19 (4%) as compared to 408 of men (96%).
- 45% candidates (191 of 421) were graduates & above.
- None of the parties managed to get 50% votes. The highest votes polled were approx 42% by BJP and about 26% of the total registered voters.

Summary for MPs

- Out of 28 MPs, 9 (32%) have pending criminal cases against them. In Lok Sabha 2004, 6 (21%) had pending criminal cases against them.
- Out of these 9 MPs with pending criminal cases, there are pending serious criminal cases against 5 MPs. Contrasting this with Lok Sabha 2004, 2 MPs had serious pending criminal cases.
- The number of total pending criminal cases against MPs has increased from 13 in Lok Sabha 2004 to 32 in Lok Sabha 2009. Similarly the number of total serious IPC sections against MPs has increased from 6 in 2004 to 8 in 2009.
- The number of crorepati MPs has increased from 10 in Lok Sabha 2004 to 25 in Lok Sabha 2009.
- Among major parties, the average asset per MP for JD(S) was Rs. 18 crores, for BJP was Rs 6 crores and for INC was Rs. 5 crores.
- Average asset for a MP from Karnataka was Rs 7.36 crores.
- Out of 28 MPs, 3 had not declared their PAN details.
- Out of 19 women candidates, only 1 managed to win.

Voting and winning trend

Voting analysis

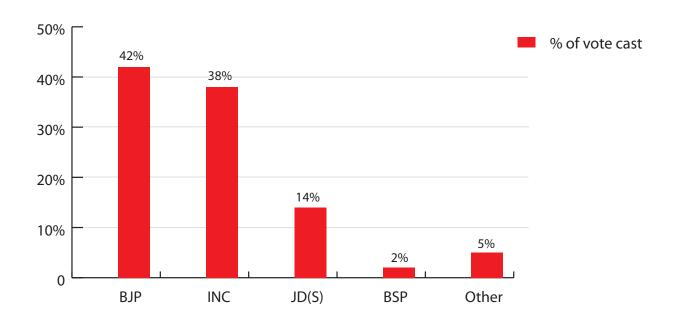
Basically two parties- BJP and INC secured most of the votes in Karnataka. Total voting in the state was 63%. BJP managed approx 42 % of the votes cast and 26% of the registered voters. INC managed 38% votes cast and 24% registered voters. The total electorate in Karnataka was 3,87,89,917 and the total votes cast were 2,45,72,713.

Further break-up is given in the table:

Table: % of votes cast

Party	Total votes cast for the party	% of votes cast	% of total registered voters
Bhartiya Janta Party(BJP)	10,228,790	42%	26%
Indian National Congress(INC)	9,250,984	38%	24%
Janata Dal Secular[JD(S)]	3,335,530	14%	9%
Bahujan Samaj Party(BSP)	407,648	2%	1%
Others	1,349,761	5%	3%

Figure: Per cent of votes cast in Karnataka - Party wise



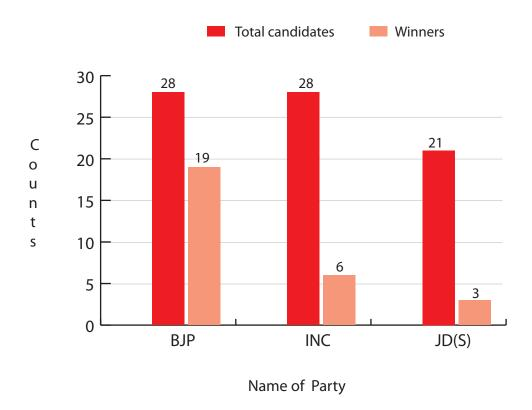
Candidates vs MPs

Karnataka has 28 parliamentary constituencies. Maximum numbers of MPs (19) are from BJP followed by 6 of INC. The breakup of MPs as compared to total candidates from the party are-

Table: Candidates & MPs - Karnataka

Party	Total candidates	MPs
ВЈР	28	19
INC	28	6
JD(S)	21	3
Total	-	28

Figure: Candidates vs MPs-Party wise



Analysis based on pending criminal cases

Pending criminal cases- analysis for candidates

Total 421 affidavits were analyzed by KARNATAKA ELECTION WATCH for Lok Sabha 2009 elections. Out of these 421 candidates, 47 candidates or 11% declared pending criminal cases against them. Out of these 47 candidates with pending criminal cases, 19 had pending serious criminal cases like murder, attempt to murder, kidnapping, robbery, extortion etc.

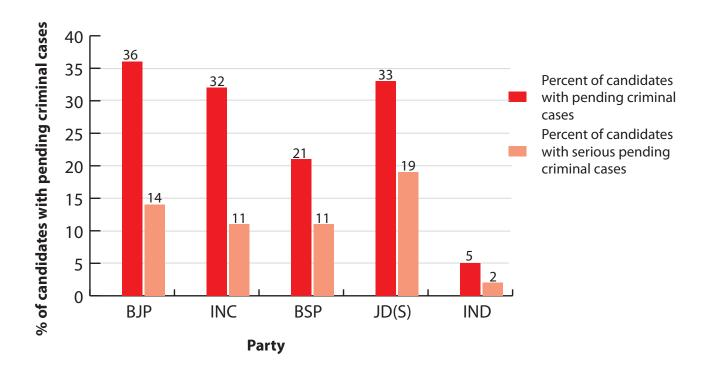
Party wise break up for candidates with pending criminal cases

A total of 47 candidates contesting elections from KARNATAKA had pending criminal cases against them. Out of 28 candidates of BJP, 10 (36%) had pending criminal cases. 9 out of 28 candidates from INC (32%) had pending criminal cases.

Table: Candidates with pending criminal cases and serious pending criminal cases- party wise break up

Party	Total candidates analysed	Candidates with pending criminal cases	Percent of candidates with pending criminal cases	Number of candidates with pending serious criminal cases	Percent of candidates with pending serious criminal cases
BJP	28	10	36%	4	14%
INC	28	9	32%	3	11%
BSP	28	6	21%	3	11%
JD(S)	21	7	33%	4	19%
IND	257	13	5%	4	2%
Other parties	59	2	3%	1	2%
Total	421	47	11%	19	4%

Figure: Comparison of pending criminal cases and serious pending criminal cases for candidates of main parties from Karnataka



Serious crimes distribution – for <u>candidates</u> - party wise

The table below shows the breakup of serious IPC sections for candidates of major parties. Serious crimes have been distributed in categories of violent crimes, theft related crimes, and finance related crimes and other serious crimes.

Table: serious IPC section break up for candidates of major parties

IPC/Party	Prescription IPC		INC	JD(S)	BSP	Total for major parties
VIOLENT CRIMES						
321322 323 324 325	Voluntarily causing hurt by dangerous weapons or means	1	1	0	0	2
359 360 361 362 363 363A 364 364A 365 366 366A 366B 367 368 369	kidnapping	0	0	1	0	1
Total Violent Crimes		1	1	1	0	3
-	TION, THEFT, CHEATING ETC	1	1		T	1
378 379 380 381 382	theft related	0	0	1	0	1
411 412 415 417 418 419 420	Cheating and dishonesty, stolen property	0	0	1	5	6
Total Theft related o	rimes	0	0	2	5	7
FINANCIAL FRAUE	ETC					
465 467 468 469 471	forgery	0	1	2	6	9
Total Financial crime	es	0	1	2	6	9
OTHER SERIOUS C	RIME					
153A			0	0	0	4
171 C 171D 171F	undue influence or per- sonation at an election	0	1	0	0	1
171G 171H	false statements/ Illegal payments in connection with an election	0	0	1	0	1
171	failure to keep election accounts	0	0	1	0	1
177	Furnishing false information	1	0			1

295	Injuring or defiling place of worship with intent to insult the religion of any class	1	0	0	0	1
295A	Deliberate and malicious acts, intended to outrage religious feelings or any class by insulting its religion or religious beliefs	0	0	1	0	1
Total Other Serious crimes		6	1	3	0	10
Total for major parties		7	3	8	11	29

Figure: Serious IPC section break up for candidates of major parties



<u>Party wise</u> comparison of pending criminal cases on <u>candidates</u> in Lok Sabha 2004 & Lok Sabha 2009

A comparison between Lok Sabha 2009 & Lok Sabha 2004 elections of candidates from four major parties and with pending criminal cases shows an interesting trend. For all major parties, the percentage of candidates with pending criminal cases has substantially increased in Lok Sabha 2009 as compared to Lok Sabha 2004.

Table: comparison Lok Sabha 2004 vs Lok Sabha 2009

	Lok Sabha 2	004		Lok Sabha 2009		
Party	Number of candidates in elections analyzed	Candidates with pending criminal cases	% of candidates with pending criminal cases	Number of candidates in elections analyzed	Candidates with pending criminal cases	% of candidates with pending criminal cases
ВЈР	24	6	25%	28	10	36%
INC	27	1	4%	28	9	32%
BSP	8	1	13%	28	6	21%
JD(S)	28	1	4%	21	7	33%
Total candidates of 4 major political parties	87	9	10%	105	32	30%

Details for <u>candidates</u> based on <u>pending criminal</u> cases

The table below lists all candidates with serious pending criminal cases. 5 of these 19 candidates won.

Table: candidates with serious pending criminal cases

S No	Name	Constituency	Party	Seri- ous IPC Counts	Total Cases	Details of Serious IPC Counts	Won/ Lost
1	PADMAA K BHAT	Bangalore North	BSP	5	1	2 charges of cheating. 3 charges of forgery.	Lost
2	ANANTHKUMAR HEGDE	Uttara Kannada	ВЈР	4	3	2 charges of promoting enmity between different groups. 1 charge of injuring or defiling place of worship. 1 charge of voluntarily causing hurt	Won
3	G.CHANDRANNA	Kolar	JD(S)	3	2	1 charge of kidnap- ping. 1 charge of theft. 1 charge of giving false statement in c onnection with an election	Lost
4	ZAMEER AHMED KHAN.B.Z	Bangalore Cen- tral	JD(S)	3	1	1 charge of cheating. 2 charges of forgery.	Lost
5	VIJAY RAJ SINGH	Bangalore Cen- tral	BSP	3	1	1 charge of cheating. 2 charges of forgery.	Lost
6	JAGANNATH. R. JAMADAR	Bidar	BSP	3	1	2 charges of cheating. 1 charge of forgery.	Lost
7	VATAL NAGARAJ	Bangalore South	KCVP	1	11	1 charge of furnishing false information.	Lost
8	N. DHARAMSINGH	Bidar	INC	1	5	1 charge of undue influence or personation at an election	Won
9	C P YOGEESHWRA	Bangalore Rural	BJP	1	4	1 charge of furnishing false information.	Lost
10	H D KUMARA SWAMY	Bangalore Rural	JD(S)	1	3	1 charge of Deliberate and malicious acts, intended to outrage religious feelings.	Won
11	IQBAL ANSARI	Koppal	JD(S)	1	2	1 charge of Failure to keep election ac- counts.	Lost
12	ANGADI SURESH CHANNABASAPPA	Belgaum	ВЈР	1	2	1 charge of promoting enmity between different groups.	Won
13	JANARDHANA POOJARY	Dakshina Kan- nada	INC	1	2	1 charge of forgery.	Lost

S No	Name	Constituency	Party	Seri- ous IPC Counts	Total Cases	Details of Serious IPC Counts	Won/ Lost
14	UMASHANKAR	Bangalore Cen- tral	IND	1	1	1 charge of extortion.	Lost
15	RAJA VENKATAPPA NAIK	Raichur	INC	1	1	1 charge of voluntarily causing hurt.	Lost
16	NALIN KUMAR KATEEL	Dakshina Kan- nada	ВЈР	1	1	1 charge of promoting enmity between different groups.	Won
17	RAFEEQ	Mysore	IND	1	1	1 charge of Sale, etc. of obscene books, etc	Lost
18	R.MUDUKAPPA NAYAK	Raichur	IND	1	1	1 charge of cheating.	Lost
19	ABDUL RASHEED SHAIKH	Uttara Kannada	IND	1	1	1 charge of theft.	Lost

Pending criminal cases- analysis for MPs

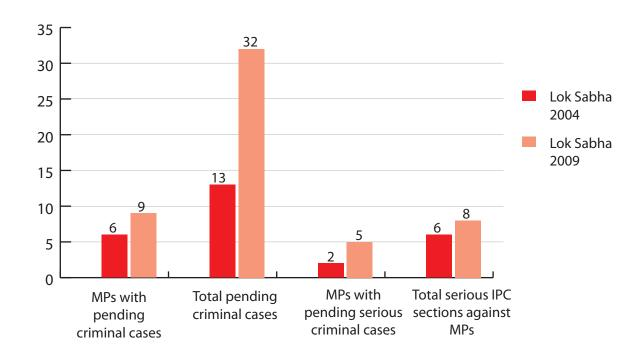
Out of 28 MPs from Karnataka in Lok Sabha 2009, 9 MPs have pending criminal cases against them. Out of these 9 MPs, there are pending serious criminal cases against 5 MPs. Contrasting this with Lok Sabha 2004, only 2 MPs had serious pending criminal cases.

Given below is a current analysis for MPs with pending criminal cases elected from Karnataka. The presence of MPs with pending criminal cases from Karnataka in Lok Sabha has increased by 50%.

Table: Comparison Lok sabha 2004 & Lok Sabha 2009 MPs with pending criminal cases

	Lok Sabha 2004	Lok Sabha 2009	Increase	% increase
MPs with pending criminal cases	6	9	3	50%
Total Pending criminal cases	13	32	19	146%
MPs with pending serious criminal cases	2	5	3	150%
Total serious IPC sections against MPs	6	8	2	33%

Figure: Comparison Lok Sabha 2004 & Lok Sabha 2009- MPs with pending criminal cases



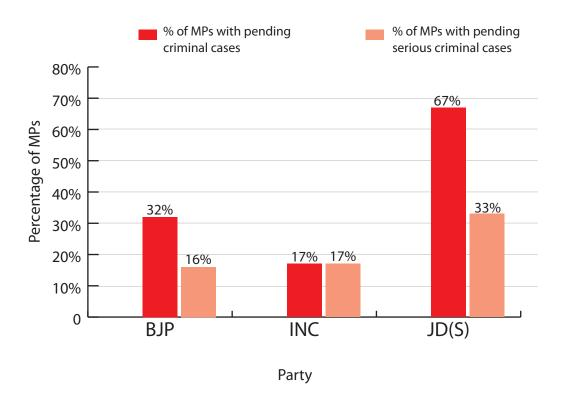
Party wise break up for MPs with pending criminal cases

Out of total 9 MPs with pending criminal cases 6 are of BJP, 1 of INC, 6 of BJP and 2 of JD(S). The comparison between total candidates and MPs is given below

Table: MPs with pending criminal cases-party wise

Party	Total can- didates analysed	Total MPs	MPs with pending criminal cases	% of MPs with pending criminal cases	MPs with pending serious criminal cases	% of MPs with pending serious criminal cases
BJP	28	19	6	32%	3	16%
INC	28	6	1	17%	1	17%
JD(S)	21	3	2	67%	1	33%

Figure: Percent MPs with pending criminal cases- party wise



<u>Party wise</u> comparison of pending criminal cases on <u>MPs</u> in Lok Sabha 2004 & Lok Sabha 2009

In the table given below the number of pending criminal cases on MPs of major parties for both Lok Sabha 2004 and Lok Sabha 2009 have been compared.

Table: Party wise comparison MPs with pending criminal cases - Lok Sabha 2004 vs Lok Sabha 2009

	Lok Sabha 20	004		Lok Sabha 2009			
Party	Number of MPs	Number of MPs with Pending criminal cases	% of MPs with pending criminal cases	Number of MPs	Number of MPs with Pending criminal cases	% of MPs with pending criminal cases	
ВЈР	18	5	28%	19	6	32%	
INC	8	0	0%	6	1	17%	
JD(S)	2	1	50%	3	2	67%	

Analysis based on assets

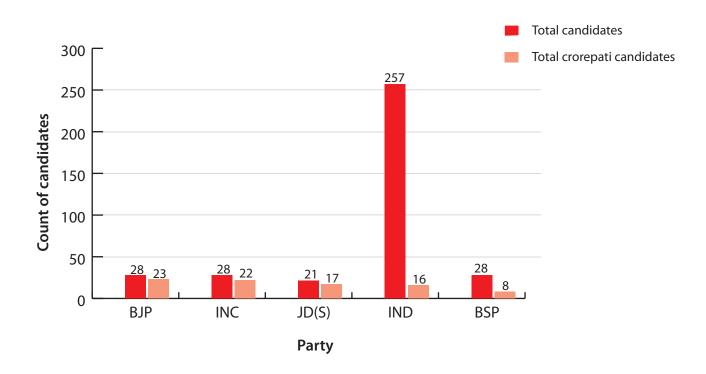
Analysis based on assets - for candidates

Out of affidavits analyzed for candidates who contested in Lok Sabha 2009 elections, 94 were crorepatis. 82% of candidates of BJP were crorepatis and 79% of INC's candidates were crorepatis.

Table: Crorepati candidates- party wise break up

Party	Total Candidates analyzed	Crorepati candidates	Percent
ВЈР	28	23	82%
INC	28	22	79%
JD(S)	21	17	81%
IND	257	16	6%
BSP	28	8	29%
Others	59	8	14%
Total	421	94	22%

Figure: Crorepati candidates from major parties



Karnataka - Lok Sabha 2009

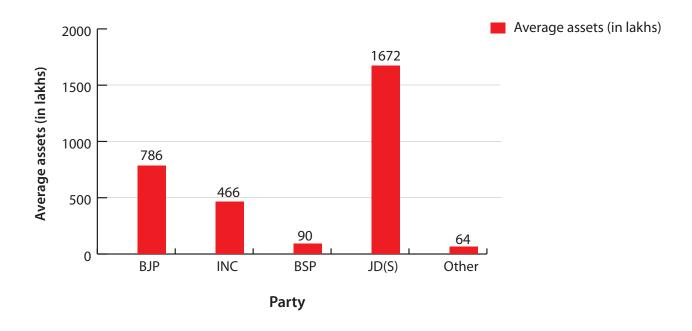
Average assets for <u>Candidates</u>

Candidates of JD(S) had average assets in excess of 16 crores and those of BJP had assets in excess of 7 crores. Detailed list is given below.

Table: Average assets for candidates party wise

Party	Average Assets	Candidates analyzed	Average Assets in lakhs
ВЈР	Rs 7,86,73,507 ~ 7 Cror+	28	786
INC	Rs 4,66,36,688 ~ 4 Cror+	28	466
BSP	Rs 90,51,566 ~ 90 Lacs+	28	90
JD(S)	Rs 16,72,96,446 ~ 16 Cror+	21	1672
Others	Rs 64,66,280 ~ 64Lacs+	316	64

Figure: Average assets (in lakhs) for candidates of major parties



Top 20 crorepati <u>candidates</u>

Given below is the list of top 20 crorepati candidates who contested Lok Sabha 2009 elections from Karnataka. 6 of these 20 candidates won.

S No	Name	Constituency	Party	Age	Movable Assets (Rs)	Immovable Assets (Rs)	Total Assets (Rs)	PAN Given	Won/ Lost
1	SUBHASH TIP- PANNA NELGE	Bidar	JD(S)	49	4,91,14,264	1,25,18,20,867	1,30,09,35,131 130 Cror+	Υ	Lost
2	SURENDRA BABU. R.	Bangalore North	JD(S)	48	35,02,000	1,08,10,00,000	1,08,45,02,000 108 Cror+	N	Lost
3	CAPT. G . R.GOPINATH	Bangalore South	IND	57	55,04,39,000	11,85,24,000	66,89,63,000 66 Cror+	Υ	Lost
4	C. ASWATHA NARAYANA	Chikkballapur	ВЈР	56	17,81,89,590	34,44,31,000	52,26,20,590 52 Cror+	Υ	Lost
5	H D KUMARA SWAMY	Bangalore Rural	JD(S)	50	28,28,08,574	20,19,79,807	48,47,88,381 48 Cror+	Υ	Won
6	SHIVAKU- MAR CHAN- NABASAPPA UDASI	Haveri	ВЈР	42	22,99,36,935	25,25,74,633	48,25,11,568 48 Cror+	Y	Won
7	MALLIKARJUN. S. S	Davanagere	INC	42	14,79,75,839	20,98,72,940	35,78,48,779 35 Cror+	Y	Lost
8	BAGWAN NA- SIR PAPULSAB	Dharwad	IND	51	21,50,000	22,08,50,000	22,30,00,000 22 Cror+	Υ	Lost
9	L R SHI- VARAMEGOW- DA	Mandya	ВЈР	53	66,63,947	21,56,33,000	22,22,96,947 22 Cror+	Y	Lost
10	ANGADI SURESH CHANNA- BASAPPA	Belgaum	ВЈР	55	6,93,24,263	9,50,20,000	16,43,44,263 16 Cror+	N	Won
11	C. K. JAFFER SHARIEF	Bangalore North	INC	75	3,05,74,065	13,32,00,000	16,37,74,065 16 Cror+	Υ	Lost
12	IQBAL ANSARI	Koppal	JD(S)	50	9,76,45,090	4,61,50,000	14,37,95,090 14 Cror+	Υ	Lost
13	N. DHARAM- SINGH	Bidar	INC	73	7,85,53,475	6,38,41,083	14,23,94,558 14 Cror+	Υ	Won
14	SIDDESWARA. G.M	Davanagere	ВЈР	56	8,55,32,867	5,47,16,000	14,02,48,867 14 Cror+	Υ	Won
15	C. R. MANOHAR	Chikkballapur	JD(S)	29	7,92,29,566	5,78,50,000	13,70,79,566 13 Cror+	Υ	Lost
16	GURUPADA- GOUDA VENK- ANAGOUDA PATIL	Dharwad	IND	62	20,15,000	11,62,00,000	11,82,15,000 11 Cror+	N	Lost
17	GURUPADAP- PA NAGMAR- PALLI	Bidar	ВЈР	67	4,37,44,398	7,42,30,411	11,79,74,809 11 Cror+	Y	Lost
18	K. PRABHA- KARA REDDY	Bangalore Central	KCVP	61	57,37,000	9,10,00,000	9,67,37,000 9 Cror+	Υ	Lost

Karnataka - Lok Sabha 2009 -

S	Name	Constituency	Party	Age	Movable	Immovable	Total Assets	PAN	Won/
No					Assets (Rs)	Assets (Rs)	(Rs)	Given	Lost
19	C P YO- GEESHWRA	Bangalore Rural	ВЈР	45	61,88,395	8,42,21,300	9,04,09,695 9 Cror+	Υ	Lost
20	B.Y. RAGHAV- ENDRA	Shimoga	ВЈР	36	41,14,264	6,27,59,137	6,68,73,401 6 Cror+	Y	Won

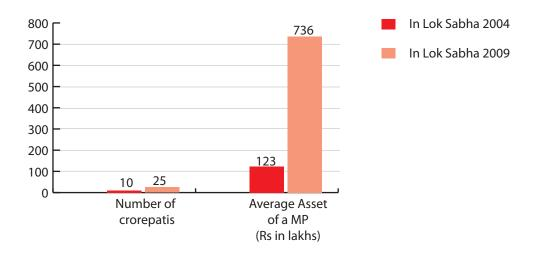
Analysis based on assets- for MPs

Out of 28 MPs from Karnataka 25 are crorepatis as compared to 10 crorepatis in 2004. There has been an increase of 150% in number of crorepati MPs from Lok Sabha 2004. The average asset of a MP in Lok Sabha 2004 was Rs 123 lakhs which rose to Rs 736 lakhs in 2009. Between 2004 & 2009 there has been an average asset increase of almost 500% for MPs.

Table: Comparison Lok Sabha 2004 and 2009 based on assets

	In Lok Sabha 2004	In Lok Sabha 2009	Increase	% Increase
Number of crorepatis	10	25	15	150%
Average Asset of a MP (Rs in lakhs)	123	736	613	498%

Figure: Comparison Lok Sabha 2004 and Lok Sabha 2009 based on assets



Chances of winning based on assets

As can be seen from the table, the higher the assets the more are the chances of winning of a candidate. In the Lok Sabha 2009 elections, 35% of the candidates who declared assets more than 5 crore and above won. In fact there was no candidate with assets less than 50 lakhs who won.

Table: Chances of winning based on assets

Value of assets	No of candidates	No of MPs	% of MPs
very high (5 cr and above)	31	11	35%
high (50 lakhs to 5 cr)	107	17	16%
medium (50 lakhs to 10 lakhs)	95	0	0%
low (less than 10 lakhs)	188	0	0%

Crorepati MPs-Party wise break up

100% of INC and JD(S) MPs are crorepatis. Almost 90% of all MPs in Karnataka are crorepatis.

Table: Crorepati MPs-party wise break up

Party	Total Candidates analysed	Total crorepati candidates	Total MPs	Total crorepati MPs	% of crorepati MPs
ВЈР	28	23	19	16	84%
INC	28	22	6	6	100%
JD(S)	21	17	3	3	100%
Total for 3 major parties	77	62	28	25	89%

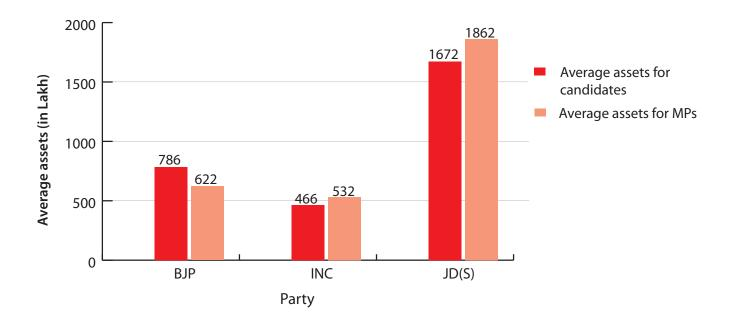
Average assets per MP for major parties

Average asset for a MP from JD(S) is Rs 18 crores, for BJP Rs 6crores, for INC 5 crores.

Table: Average assets for MPs

Party	No of candidates	Average assets for candidates	No of MPs	Average assets for MPs
ВЈР	28	Rs 7,86,73,507 ~ 7 Cror+	19	Rs 6,22,56,920 ~ 6 Cror+
INC	28	Rs 4,66,36,688 ~ 4 Cror+	6	Rs 5,32,26,289 ~ 5 Cror+
JD(S)	21	Rs 16,72,96,446 ~ 16 Cror+	3	Rs 18,62,09,781 ~ 18 Cror+

Figure: Comparison average assets for candidates & MPs in Lok Sabha 2009



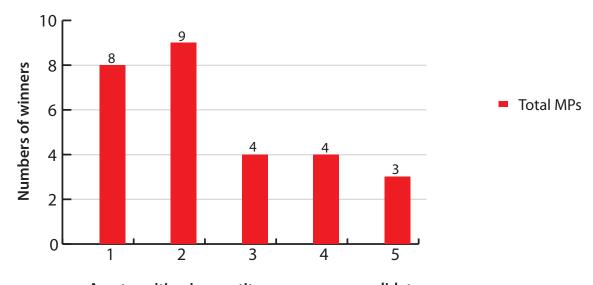
Asset position in constituency among candidates and chances of winning

The following table gives an analysis of asset position in constituency among candidates (highest asset to lowest asset) and their chances of winning. From 8 or 29% constituencies, candidates with highest declared assets according to their own self sworn affidavits emerged as MPs. From 32% constituencies candidates with second highest declared assets won. The number of MPs kept decreasing according to their position based on assets in the constituency as per their self declared affidavits. This clearly shows how higher assets significantly increase chances of winning.

Table: Position in constituency based on assets and MPs

Position in constituency based on assets	Total MPs	% of MPs
1	8	29%
2	9	32%
3	4	14%
4	4	14%
5	3	11%
Grand Total	28	100%

Figure: Asset position in constituency among candidates and MPs



Asset position in constituency among candidates

Crorepati MPs – PAN not given

3 crorepati MPs from Karnataka have not declared their PAN details even though there declarations are part of the affidavit. The names of these MPs are given below-

Table: Crorepati MPs-PAN not given

Name	Constituency	Party	Movable Assets (Rs)	Immovable Assets (Rs)	Total Assets (Rs)	PAN Given
J. SHANTHA	Bellary	ВЈР	4,40,72,264	25,00,000	4,65,72,264 4 Cror+	Z
K.H. MUNI- YAPPA	Kolar	INC	1,42,16,402	3,77,05,000	5,19,21,402 5 Cror+	N
ANGADI SURESH CHANNA- BASAPPA	Belgaum	ВЈР	6,93,24,263	9,50,20,000	16,43,44,263 16 Cror+	N

Details of top 20 MPs based on maximum assets

The table given below is a list of top 20 MPs with highest assets.

Table: MPs with Maximum Assets

S No	Name	Constituency	Party	Age	Movable Assets (Rs)	Immovable Assets (Rs)	Total Assets (Rs)	PAN Given
1	H D KUMARA SWAMY	Bangalore Rural	JD(S)	50	28,28,08,574	20,19,79,807	48,47,88,381 48 Cror+	Υ
2	SHIVAKU- MAR CHAN- NABASAPPA UDASI	Haveri	ВЈР	42	22,99,36,935	25,25,74,633	48,25,11,568 48 Cror+	Y
3	ANGADI SURESH CHAN- NABASAPPA	Belgaum	ВЈР	55	6,93,24,263	9,50,20,000	16,43,44,263 16 Cror+	N
4	N. DHARAM- SINGH	Bidar	INC	73	7,85,53,475	6,38,41,083	14,23,94,558 14 Cror+	Y
5	SIDDESWARA G.M	Davanagere	ВЈР	56	8,55,32,867	5,47,16,000	14,02,48,867 14 Cror+	Υ
6	B.Y. RAGHAV- ENDRA	Shimoga	ВЈР	36	41,14,264	6,27,59,137	6,68,73,401 6 Cror+	Υ
7	G.S. BASA- VARAJU	Tumkur	ВЈР	67	14,18,219	5,29,63,810	5,43,82,029 5 Cror+	Υ
8	N CHALU- VARAYAS- WAMY	Mandya	JD(S)	49	1,02,43,304	4,39,25,500	5,41,68,804 5 Cror+	Y
9	P.C.MOHAN	Bangalore Central	ВЈР	45	3,52,88,000	1,84,41,000	5,37,29,000 5 Cror+	Y
10	K.H. MUNI- YAPPA	Kolar	INC	61	1,42,16,402	3,77,05,000	5,19,21,402 5 Cror+	N
11	MALLIKARJUN KHARGE	Gulbarga	INC	67	1,33,08,044	3,73,38,490	5,06,46,534 5 Cror+	Υ
12	J. SHANTHA	Bellary	ВЈР	35	4,40,72,264	25,00,000	4,65,72,264 4 Cror+	N
13	M. VEERAPPA MOILY	Chikkballapur	INC	69	53,76,496	2,39,97,950	2,93,74,446 2 Cror+	Y
14	ADAGUR H. VISWANATH	Mysore	INC	59	14,11,172	2,68,80,000	2,82,91,172 2 Cror+	Y
15	KATTI RAMESH VISHWANATH	Chikkodi	ВЈР	44	1,39,83,744	1,19,17,188	2,59,00,932 2 Cror+	Y
16	JANARDHANA SWAMY	Chitradurga	ВЈР	41	68,36,000	1,60,00,000	2,28,36,000 2 Cror+	Y
17	D.B. CHANDRE GOWDA	Bangalore North	ВЈР	73	20,15,751	1,88,25,000	2,08,40,751 2 Cror+	Y
18	H. D. DEVEG- OWDA	Hassan	JD(S)	76	63,66,157	1,33,06,000	1,96,72,157 1 Cror+	Υ

S No	Name	Constituency	Party	Age	Movable Assets (Rs)	Immovable Assets (Rs)	Total Assets (Rs)	PAN Given
19	GADDIGOU- DAR P C	Bagalkot	BJP	56	14,50,000	1,53,12,000	1,67,62,000 1 Cror+	Υ
20	R. DHRUVANA RAYANA	Chamarajana- gar	INC	48	54,29,619	1,13,00,000	1,67,29,619 1 Cror+	Υ

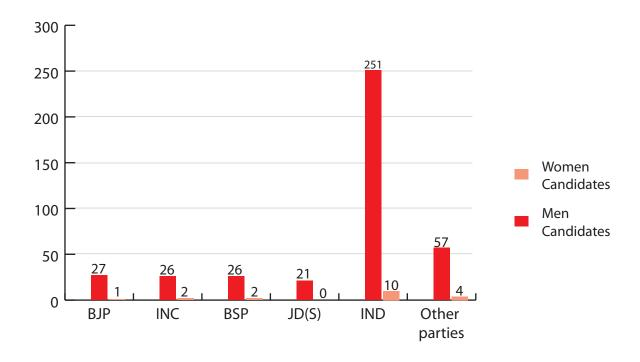
Female representation in Lok Sabha 2009 elections

Out of 427 candidates, only 19 or 4% women contested Lok Sabha elections from Karnataka. Out of these 19 candidates only 1 emerged as a MP. The party wise break up for female candidates and MPs vis a vis male candidates and MPs is as below-

Table: Party wise female representation analysis

	ВЈР	INC	BSP	JD(S)	IND	Other parties	Total
Women	,						
Candidates	1	2	2	0	10	4	19
MPs	1	0	0	0	0	0	1
% Women candidates	4%	7%	7%	0%	4%	7%	4%
% Women MPs	5%	0%	0%	0%	0%	0%	4%
Men		•		•	•	•	•
Candidates	27	26	26	21	251	57	408
MPs	18	6	0	3	0	0	27
% Men candidates	96%	93%	93%	100%	96%	93%	96%
% Men MPs	64%	21%	0%	14%	0%	0%	96%
Total	•	•	•	•	•	•	•
Candidates	28	28	28	21	261	61	427
MPs	19	6	0	3	0	0	28

Figure: Candidate distribution based on gender



Full Asset and pending criminal cases details

Assets for all MPs from Karnataka in Lok Sabha 2009

S. No.	Name	Constituency	Party	Age	Total Assets (Rs)	Movable Assets (Rs)	Immovable Assets (Rs)	Liabilities (Rs.)	PAN Given
1	GADDIGOU- DAR P C	Bagalkot	ВЈР	56	1,67,62,000 1 Cror+	14,50,000 14 Lacs+	1,53,12,000 1 Cror+	66,74,134 66 Lacs+	Y
2	P.C.MOHAN	Bangalore Central	ВЈР	45	5,37,29,000 5 Cror+	3,52,88,000 3 Cror+	1,84,41,000 1 Cror+	3,28,87,000 3 Cror+	Υ
3	D.B. CHANDRE GOWDA	Bangalore North	ВЈР	73	2,08,40,751 2 Cror+	20,15,751 20 Lacs+	1,88,25,000 1 Cror+	0.00	Υ
4	H D KUMARA SWAMY	Bangalore Rural	JD(S)	50	48,47,88,381 48 Cror+	28,28,08,574 28 Cror+	20,19,79,807 20 Cror+	2,41,54,539 2 Cror+	Υ
5	ANANTH KU- MAR	Bangalore South	ВЈР	49	1,22,06,366 1 Cror+	57,85,078 57 Lacs+	64,21,288 64 Lacs+	0.00	Y
6	ANGADI SURESH CHAN- NABASAPPA	Belgaum	ВЈР	55	16,43,44,263 16 Cror+	6,93,24,263 6 Cror+	9,50,20,000 9 Cror+	4,57,17,843 4 Cror+	N
7	J. SHANTHA	Bellary	ВЈР	35	4,65,72,264 4 Cror+	4,40,72,264 4 Cror+	25,00,000 25 Lacs+	0.00	N
8	N. DHARAM- SINGH	Bidar	INC	73	14,23,94,558 14 Cror+	7,85,53,475 7 Cror+	6,38,41,083 6 Cror+	6,65,653 6 Lacs+	Y
9	JIGAJINAGI RAMESH CHANDAPPA	Bijapur	BJP	57	1,17,53,725 1 Cror+	18,99,725 18 Lacs+	98,54,000 98 Lacs+	39,02,460 39 Lacs+	Y
10	R. DHRU- VANARAYANA	Chamarajanagar	INC	48	1,67,29,619 1 Cror+	54,29,619 54 Lacs+	1,13,00,000 1 Cror+	38,96,431 38 Lacs+	Y
11	M. VEERAPPA MOILY	Chikkballapur	INC	69	2,93,74,446 2 Cror+	53,76,496 53 Lacs+	2,39,97,950 2 Cror+	10,83,264 10 Lacs+	Y

Karnataka - Lok Sabha 2009 — 543

S. No.	Name	Constituency	Party	Age	Total Assets (Rs)	Movable Assets (Rs)	Immovable Assets (Rs)	Liabilities (Rs.)	PAN Given
12	KATTI RAMESH VISHWANATH	Chikkodi	ВЈР	44	2,59,00,932 2 Cror+	1,39,83,744 1 Cror+	1,19,17,188 1 Cror+	0.00	Y
13	JANARDHANA SWAMY	Chitradurga	ВЈР	41	2,28,36,000 2 Cror+	68,36,000 68 Lacs+	1,60,00,000 1 Cror+	0.00	Y
14	NALIN KUMAR KATEEL	Dakshina Kan- nada	ВЈР	42	53,91,279 53 Lacs+	26,41,279 26 Lacs+	27,50,000 27 Lacs+	4,59,096 4 Lacs+	Y
15	SIDDESWARA. G.M	Davanagere	ВЈР	56	14,02,48,867 14 Cror+	8,55,32,867 8 Cror+	5,47,16,000 5 Cror+	42,63,675 42 Lacs+	Y
16	PRALHAD JOSHI	Dharwad	ВЈР	46	1,54,70,667 1 Cror+	73,77,732 73 Lacs+	80,92,935 80 Lacs+	31,82,357 31 Lacs+	Y
17	MALLIKARJUN KHARGE	Gulbarga	INC	67	5,06,46,534 5 Cror+	1,33,08,044 1 Cror+	3,73,38,490 3 Cror+	55,08,946 55 Lacs+	Y
18	H. D. DEVEG- OWDA	Hassan	JD(S)	76	1,96,72,157 1 Cror+	63,66,157 63 Lacs+	1,33,06,000 1 Cror+	64,99,000 64 Lacs+	Y
19	SHIVAKU- MAR CHAN- NABASAPPA UDASI	Haveri	ВЈР	42	48,25,11,568 48 Cror+	22,99,36,935 22 Cror+	25,25,74,633 25 Cror+	3,38,33,437 3 Cror+	Y
20	K.H. MUNI- YAPPA	Kolar	INC	61	5,19,21,402 5 Cror+	1,42,16,402 1 Cror+	3,77,05,000 3 Cror+	2,10,19,510 2 Cror+	N
21	SHI- VARAMGOUDA	Koppal	ВЈР	56	1,45,18,988 1 Cror+	22,98,788 22 Lacs+	1,22,20,200 1 Cror+	30,78,847 30 Lacs+	Y
22	N CHALU- VARAYAS- WAMY	Mandya	JD(S)	49	5,41,68,804 5 Cror+	1,02,43,304 1 Cror+	4,39,25,500 4 Cror+	41,25,000 41 Lacs+	Y
23	ADAGUR H. VISWANATH	Mysore	INC	59	2,82,91,172 2 Cror+	14,11,172 14 Lacs+	2,68,80,000 2 Cror+	73,67,061 73 Lacs+	Y
24	S PAKKIRAPPA	Raichur	ВЈР	51	77,36,230 77 Lacs+	26,50,720 26 Lacs+	50,85,510 50 Lacs+	0.00	Y

S. No.	Name	Constituency	Party	Age	Total Assets (Rs)	Movable Assets (Rs)	Immovable Assets (Rs)	Liabilities (Rs.)	PAN Given
25	B.Y. RAGHAV- ENDRA	Shimoga	ВЈР	36	6,68,73,401 6 Cror+	41,14,264 41 Lacs+	6,27,59,137 6 Cror+	42,34,969 42 Lacs+	Y
26	G.S. BASA- VARAJU	Tumkur	BJP	67	5,43,82,029 5 Cror+	14,18,219 14 Lacs+	5,29,63,810 5 Cror+	87,61,621 87 Lacs+	Υ
27	D.V. SADANAN- DA GOWDA	Udupi Chikmag- alur	BJP	56	1,43,75,959 1 Cror+	31,47,959 31 Lacs+	1,12,28,000 1 Cror+	24,86,447 24 Lacs+	Υ
28	ANANTHKU- MAR HEGDE	Uttara Kannada	BJP	40	64,27,192 64 Lacs+	37,68,192 37 Lacs+	26,59,000 26 Lacs+	39,55,458 39 Lacs+	Υ

Karnataka - Lok Sabha 2009 — 545

Full details of pending criminal cases on MPs from Karnataka

S. No.	Name	State/ Dist	Constitu- ency	Party	Ag	e Seri- ous IPC Counts	No of Cases in which Ac- cused	No. of Cases in which Con- victed	Total
1	ANANTHKUMAR HEGDE	KARNATAKA	Uttara Kannada	BJP	40	4	3	0	3
			Serious IP	C Freque	ncy	Table			
Case	es (Accused)		Serious IPO Sections	C 		Number of this candida		ey appear	for
			153A			2		-1	
1. 1	PC Sections - 143,147,148,353	3,332,333,427,3	324		$ \longrightarrow $	1			
2	24,323,153A,149 , Other Details	- SIRSI N.M.P.S	295		_	1			
	CRIME NO,107/2003 AT SIRSI N	N.M.P.S POLICE	Total	1	_	4			
5	STATION.ALSO UNDER SECTION	2 OF K.P.D.L.P	IPC Section		\dashv	Description			
	ACT IN THE COURT OF 2ND ADDI	TIONAL J.M.F.C	143		\dashv	Being mem		n unlawf	iul I
	COURT SIRSI		113			assembly	ibei oi ai	ii ailiavvi	
2. 1	PC Sections - 153A,295 , Other	Details - CHIK-	147			rioting			
ŀ	(MANGALORE TOWN P.S CRIME	NO,267/2001	148			Rioting, arr	ned with	deadly	
A	AT TOWN POLICE STATION CHIR	KAMAGALORE	140	1	_	weapon	l 	-1	
1	N THE COURT OF J.M.F.C CHIKKA	MANGLORE	149			Every mem bly guilty o			
3. I	PC Sections - 143,147,148,341,33	32,149,427,353				prosecutio			
,	Other Details - BHATKAL RUI	RAL P.S CRIME	153A			Promoting	•		
1	NO.2393AT BHATKAL RURAL PO	DLICE STATION				ent groups race, place	_		_
1	N THE COURT OF BHATKAL					guage, etc.			
						dicial to ma			
			295			Injuring or ship with ir			
						religion of			:
			323			voluntarily			
			324			Voluntarily	causing	hurt by o	dan-
						gerous wea	•		
			332			Voluntarily public serv	_		
			333			Voluntarily	_	_	
						to deter pu duty	blic serv	ant from	his
			341		\dashv	wrongful re	estraint		
			l * · ·						

Case	s (Convicted)No Cases		353			Assault or on the public services his duty				
			427			Mischief causing damage to the amount of fifty rupees				
S. No.	Name	State/ Dist	Constitu- ency	Party	Ag	e Seri- ous IPC Counts	No of Cases in which Ac- cused	No. of Cases in which Con- victed	Total	
2	N. DHARAMSINGH	KARNATAKA	Bidar INC 73 1 5 0							
Case	s (Accused)		Serious IPC Frequency Table							
	PC Sections - IPC 499,500,501and		Serious IPC Sections			Number of this candida		ey appeai	r for	
	ails - A private Criminal Complaint IMM,Bangalore Under section 200		171F			1				
	ences Punishable under section		Total			1				
	02 of IPC. Case No PCR 1450 of 20									
	2005) Stay Details: A private criminal complaint has been filed before the VIII additional CMM Bangalore as detailed above. The very initiation of the proceed-			IPC Section			Description			
							<u> </u>			
	ng and taking cognizance, has bee	•	43				Illegal, Legally bound to do			
2	ne, by filing a criminal petition n 005 under section 482 CRPC, in th	ne Hon'ble High	143			Being member of an unlawful assembly				
	ourt of Karnataka. The Hon'ble Higataka by its order dated 3/06/2005	_	147			rioting				
a	dmit the petition and pending hea	aring granted an	171F			undue influence or personation				
C	nterim Order of Stay of further pro in 2/09/2005, the High Court orde ler to continue". The stay order is op	ered "Interim or-	188			at an election Disobedience to order duly pro mulgated by public servant				
	PC Sections - IPC 143,147,188 , Other	_	499			Defamation				
N	lo 173/2008 under IPC section 143,	,147,188 read	500			defamatio	n			
C V	with 149,127(B) OF IMV ACT AND 171(E) IPC Sections - IPC IPC sec 43,147,188,124(B), Other Details - CR No.145/2008 Under Section 188 read with Section 34 and IPC sec 43,147,188,124(B) and of IMV act					Sale of printed or engraved substance containing defamator matter				
1	PC Sections - IPC 188 , Other Detail 79/2008 Under IPC sec 188 read w ec171(E)									
1	sec171(E) IPC Sections - IPC 143,147,188 and 171(F), Other Details - CR NO.172/2008 under IPC sec 143,147,188and 171(F)read with 149 IPC and 127(B) of IMV Act									
Case	s (Convicted)No Cases									

Karnataka - Lok Sabha 2009 — 547

S. No.	Name	State/ Dist	Constitu- ency	Party	Ag	e Seri- ous IPC Count	No of Cases in which Ac- cused	No. of Cases in which Con- victed	Total
3	H D KUMARA SWAMY	KARNATAKA	Bangalore Rural	JD(S)	50	1	3	0	3
	44		Serious IP	C Freque	ency	Table			
Cases	s (Accused)		Serious IP Sections	С		Number o		еу арреаі	for
	PC Sections - 295(A), 298, 504, Oth		295A			1			
	PC Sections - , Other Details - 126 R PC Sections - 500 , Other Details -	I.P. Act	Total			1	,		
]	e sections soo, other betains								
			IPC Section	1		Description	n		
			295A			Deliberat intended feelings o its religio	to outrag r any clas	e religiou s by insul	ıs İting
Cases	s (Convicted)No Cases		298			Uttering, ate intent feelings c	to wound	d the relig	
			500			defamation	n		
			504			Intention provoke k			
S. No.	Name	State/ Dist	Constitu- ency	Party	Ag	e Seri- ous IPC Count	No of Cases in which Ac- cused	No. of Cases in which Con- victed	Total
4	ANGADI SURESH CHANNABASAPPA	KARNATAKA	Belgaum	BJP	55	1	2	0	2
Cases	s (Accused)	ļ.	IPC Section)		Description	n	1	
(a m D 2. IF	PC Sections - , Other Details - 174(a amendment)2003 - Alleged obstruct novement. J.M.F.C.4th court, Belagat Pate; 20-02-2007 PC Sections - IPC 153(A), 505(2), 171	ction to the train m.C.C.no.338/07 (c) , Other De-	153A		Promoting enmity betweent groups on grounds of race, place of birth, reside language, etc., and doing prejudicial to maintenance harmony		nds of re residenc doing ac	ligion, e, ts	
C n	ails - 153(A),505(2),171(c),ipc AND of Representation of peoples act 19 ot taken.prl C.J.(Sr.Dn.)&C.J.M.Couret P.S.Cr.no.89/09	951-Cognizance	171			Wearing grab or carrying tol used by public servant with fraudulent intent			ken
Cases	(Convicted)No Cases								

S. No.	Name	State/ Dist	Constitu- ency	Party	Age	Seri- ous IPC Counts	No of Cases in which Ac- cused	No. of Cases in which Con- victed	Total
5	NALIN KUMAR KATEEL	KARNATAKA	Dakshina Kannada	ВЈР	42	1	1	0	1
	(A)		Serious IP	C Freque	ency	Table			
1. IF	(Accused) PC Sections - 120B, 153, 153A,153(E		Serious IP Sections 153A	C		Number of this candidate		ey appear	for
	04,501,506II, 34C , Other Details - c ated 7/3/2009 on the basis of com		Total			1			
1	4/03/2009 Police station : Sullia. di	•			\dashv				
K	annada		IPC Section	 n	\dashv	Descriptio	n		
			34			Acts done b furtherance			
			120B			Punishment	of crimin	al conspi	racy
			153		i	Wantonly gi intent to cau committed-	use riot-if	rioting be	
			153A		9	Promoting egroups on gplace of birtetc., and doing maintenance	rounds o h, resider ing acts p	f religion, nce, langu rejudicial	race, age,
			153B			Imputations		ns prejud	icial to
Cases	(Convicted)No Cases		501			Printing or e to be defam		matter kı	nown
			504		- 1	Intentional i			pro-
S.	Name	State/ Dist	Constitu-	Party	Age	voke breach Seri-	No of	No. of	Total
No.	Name	State/ Dist	ency	raity	Age	ous IPC Counts	Cases in which Ac- cused	Cases in which Con- victed	Iotai
6	N CHALUVARAYASWAMY	KARNATAKA	Mandya	JD(S)	49	0	15	0	15
Cases	(Accused)		IPC Sectio	n		Descriptio	n	•	
2. IF 3. IF 4. IF 5. IF	PC Sections - , Other Details - WP91 PC Sections - , Other Details - WP92	97/09 98/09 99/09 00/09			•				

Karnataka - Lok Sabha 2009 — 549

8. IF 9. IF 10. IF 11. IF 12. IF 13. IF N 14. IF N										
S. No.		State/ Dist	Constitu- ency	Party	Ag	е	Seri- ous IPC Counts	No of Cases in which Ac- cused	No. of Cases in which Con- victed	Total
7	P. C. MOHAN	KARNATAKA	Bangalore Central	ВЈР	45		0	1	0	1
Case	s (Accused)		IPC Section	n	_	D	escriptio	n	<u> </u>	
O	IPC Sections , Other Details - Sec 147 and 174(A) of the Railway Act CC-10614/2008 Cases (Convicted)No Cases									
S.	Name	State/ Dist	Constitu-	Party	Ag	e	Seri-	No of	No. of	Total
No.			ency				ous IPC Counts	Cases in which Ac- cused	Cases in which Con- victed	
8	S PAKKIRAPPA	KARNATAKA	Raichur	BJP	51		0	1	0	1
Caco	s (Accused)		IPC Section	n			escriptio			
		EOA D/M/S 140	143				ing meml nbly	oer of an	unlawful a	as-
	PC Sections - 143,147,148,427, 448, Other Details - CC No. 439/08, Polic		147			rio	ting			
	azaar, Bellary, Court JMFC,Bellary		148	1		Ric	ting, arm	ed with c	deadly we	apon
			149			Every member of unlawful assemb guilty of offence committed in project				, ,
						Mischief causing damage to the amount of fifty rupees				
			427	,		Mi	schief cau	ising dan	nage to th	e
	s (Convicted)No Cases		427			Mi:	schief cau	ising dan fty rupee	nage to th	e

S. No.	Name	State/ Dist	Constitu- ency	Party	Age	Seri- ous IPC Counts	No of Cases in which Ac- cused	No. of Cases in which Con- victed	Total
9	KATTI RAMESH VISHWANATH	KARNATAKA	Chikkodi	BJP	44	0	1	0	1
Cases	s (Accused)		IPC Sectio	n		Descriptio	n		
	PC Sections - 171 F, 171 H , Other D Jourt Hukkeri, 25/06/2008, CC no. 3 o 2861/2008.		171		b	learing gra y public se ntent		_	
Cases	s (Convicted)No Cases								